INDUSTRY SUPPORT OVERVIEW **April 2025**

This overview provides a summary of information about Industry Support services, including information on the workforce, training, qualifications, businesses and the economy.

Industry Support services includes recruitment and labour supply, a range of administrative and gardening

Key information about this overview

Counts presented as "no change" while there is a difference in the numbers presented represent differences that sit within the margin of applied random rounding.

Workforce, business, economic, training and qualifications data presented here may differ from other previously published work from Ringa Hora. For more information on our methodology, or for more detailed breakdowns of the data presented here, please visit: www.ringahora.nz/service-sector-overviews

Integrated Data Infrastructure disclaimer

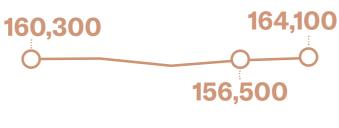
These statistics are not official statistics. They have been created for research purposes from the Integrated Data Infrastructure (IDI) and Longitudinal Business Database (LBD) which are carefully managed by Stats NZ. For more information about the IDI and/or LBD please visit www.stats.govt.nz/ integrated-data

The statistics are based in part on tax data supplied by Inland Revenue to Stats NZ under the Tax Administration Act 1994 for statistical purposes. Any discussion of data limitations or weaknesses is in the context of using the IDI for statistical purposes and is not related to the data's ability to support Inland Revenue's core operational requirements.


Our Workforce



Increase in total workers in 2022 compared to 2021



2018



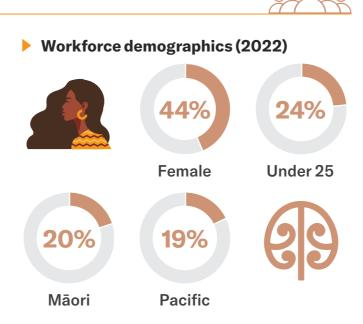
- Workforce by selected industries
- Complexication Complexication Labour Supply Services
- **Employment Placement and Recruitment Services** ------
- Packaging Services -0-

~ ~ ~ ~ ~

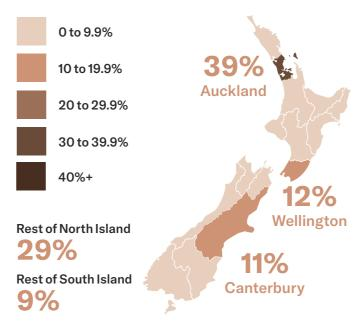
67,300 O·····	59,700 O	60,100
40,800		51,900
0	0	
19,800	18,600	18,200

Employees by selected occupations

- ···· Container Filler
- -- Recruitment Consultant
- -O- Labourers nec
- 20,580 20.279 19,643 O Ô 13,928 12.770 11,255 -0 Ó 0 -0.....0 7,063 6,774 6,540 2018 2022 2021



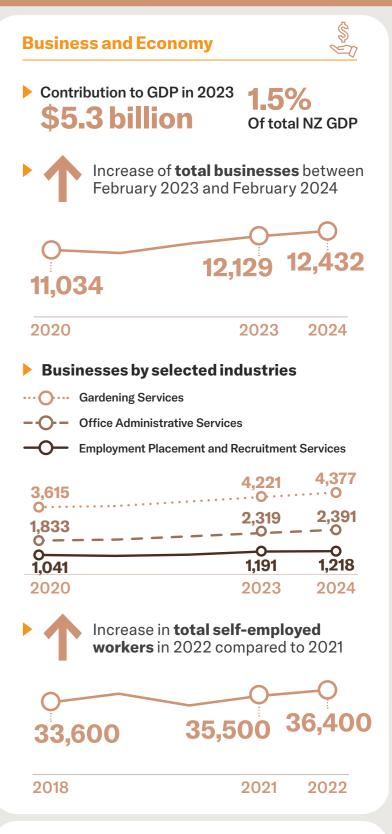




Income (2022)







Training and Qualifications

As of 2023, there are currently no qualifications or programmes that relate to Industry Support services specifically.